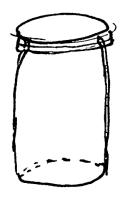
DKA Yarn Dyeing Kit







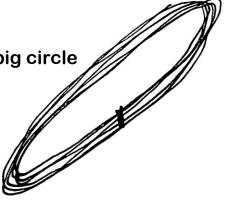
Canning Jar

100% wool yarn

1 pack of powdered drink mix


1. Fill jar with 3 cups of hot water, mix in 1 pack of kool-aid.







- 3. Slowly put the yarn into the hot water. If needed, add water to the jar if the yarn isn't completely covered. Do not stir or mix. Yarn will felt.
- 4. Put the lid on the jar.
- 5. Put the jar in a sunny spot.
- 6. Wait until the water is clear it could be 2 hours It could be all day. Be patient!



- 7. Pour out the water and pull out the newly dyed yarn.
- 8. Rinse in cold water.
- 9. Hang to dry, this time, choose a place in the shade out of the sunshine.
- 10. Admire your handiwork! Yay, you just dyed your own yarn!

